



# RFSP4TA0812G

# Absorptive Coaxial SP4T Switch 8 – 12GHz



### <u>Features</u>

- Wide Band Operation 8-12GHz
- TTL compatible driver included
- Fast Switching Speed
- Low Insertion Loss and High Isolation

### **Typical Applications**

- Wireless Infrastructure
- Test and Measurement
- Military and Aerospace

### Electrical Specifications, TA = +25 °C, With Vdd = +5V, Vss = -5V & VCTL = 0/ +5V

Compliant

	PN: RFSP4TA0812G					
Description	SP4T Absorptive Switch					
	Low Power Cold Switching					
Parameters	Min.	Тур.	Max.	Units		
Frequency Range	8 - 12		GHz			
Insertion Loss		2.1	2.6	dB		
Insertion Loss Temperature Coefficient		0.003		dB/ °C		
Isolation	60	70		dB		
Input VSWR		1.5	1.8	:1		
Output VSWR		1.5	1.8	:1		
RF Input power			30	dBm		
Power Dissipation (CW)		0.5		w		
0.1dB Compression Point (P0.1dB)		30		dBm		
IIP3		55		dBm		
Switching Speed		50	100	ns		
Weight	1.06			ounces		
Impedance	50 Ω					
Biasing(+5V/-5V)	160/50 mA			mA		
Input / Output Connectors	SMA-Female					
Finish	Gold Plated					
Material	Aluminum					
Sealing	Hermetically Sealed (Optional)					



# **RF-LAMBDA** LEADER OF RF BROADBAND SOLUTIONS

# RFSP4TA0812G

### Absolute Maximum Ratings

Biasing	+5V±10%/-5V±10%
TTL Control Voltage	0~0.8V/2.8~5V

Note: TTL pins cannot be connected to the negative voltage otherwise the internal driver will be damaged.

### **Ordering Information**

Part No.	ECCN	Description			
RFSP4TA0812G	EAR99	SP4T 8-12GHz PIN Diode Switch			

### **Environmental Specifications and Test Standards**

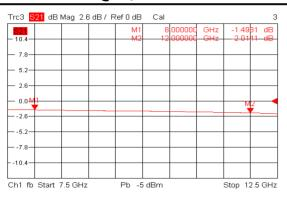
Parameter	Standard	Description		
Operational Temperature		-45°C~+85°C (Case Temperature)		
Storage Temperature		-50°C~+125°C		
Thermal Shock		1 Hour@ -45℃ → 1 Hour @ +85℃ (5 Cycles)		
Random Vibration		Acceleration Spectral Density 6 (m/s) Total 92.6 RMS		
Electrical & Temperature Burn In	MIL-STD-39016	Temperature +85°C for 72 Hours		
Shock		<ol> <li>Weight &gt;20g, 50g half sine wave for 11ms, Speed variation 3.44m/s</li> <li>Weight &lt;=20g, 100g Half sine wave for 6ms, Speed variation 3.75m/s</li> <li>Total 18 times (6 directions, 3 repetitions per direction).</li> </ol>		
Altitude		Standard: 30,000 Ft (Epoxy Sealed Controlled Environment) Optional: Hermetically Sealed (60,000 ft. 1.0 PSI min)		
Hermetically Sealed (Optional)	MIL-STD-883	MIL-STD-883 (For Hermetically Sealed Units)		



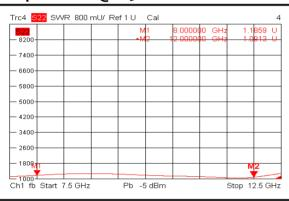
## **RF-LAMBDA** LEADER OF RF BROADBAND SOLUTIONS

# RFSP4TA0812G

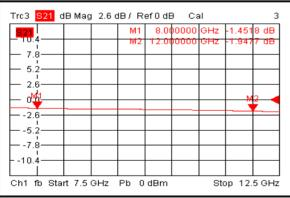
### <u>Typical Performance Plots</u> Insertion Loss @+25°C



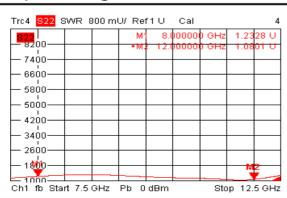
### Output VSWR @+25°C



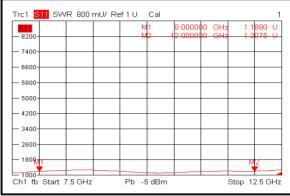
### Insertion Loss @-45°C



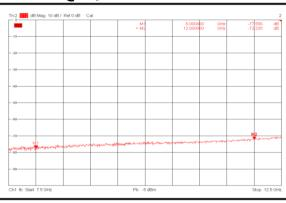
### Output VSWR @-45°C



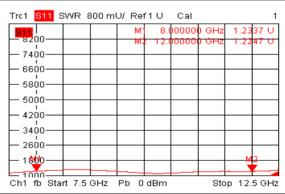
### Input VSWR @+25°C



### Isolation @+25°C



### Input VSWR @-45°C



### Isolation @-45°C



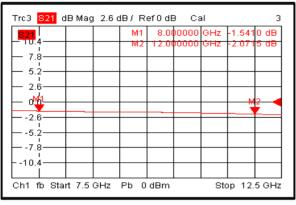
RF-LAMBDA USA www.rflambda.com



# **RF-LAMBDA** LEADER OF RF BROADBAND SOLUTIONS

# RFSP4TA0812G

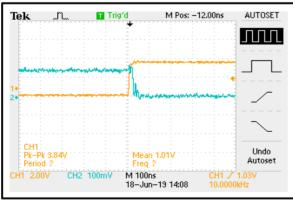
### Insertion Loss @+85°C



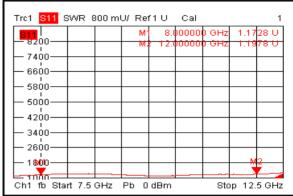
### Output VSWR @+85°C

Trc4 <mark>S22</mark> S	WR 80	)0 mL	∬ Ref	1U	Cal			4
822			M1	8.0	00000	) GHz	1.17	06 U
8200			- M 1	2 12.0	00000	) GHz	1.10	84 U
- 7400								
6600-								
- 5800								
- 5000								
4200-								
- 3400								
- 2600								
- 1 800							M	2
Ch1 fb Sta	rt 7.5 G	Hz I	Pb O	dBm		Sto	p 12.	5 GHz

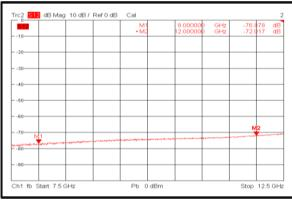
### Switching Speed



### Input VSWR @+85°C



### Isolation @+85°C



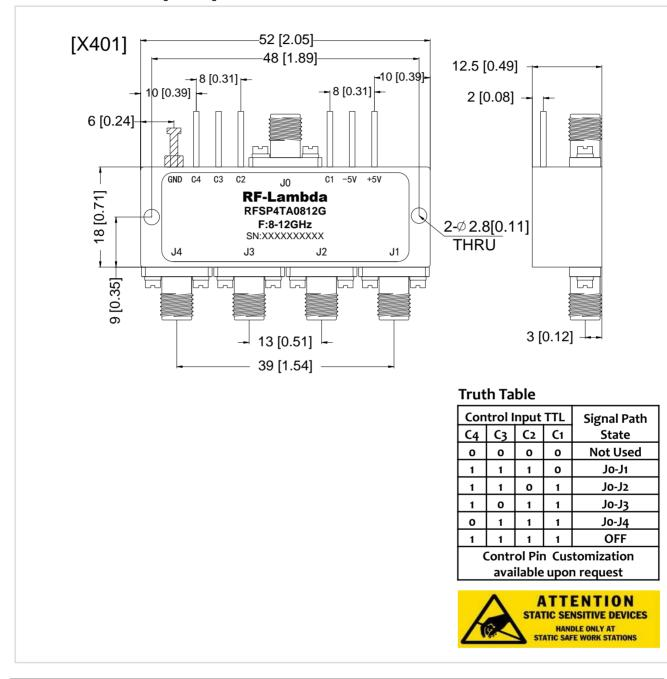
# Switching Speed

# Absorptive Coaxial Single Pole Four Throw Switch 8 - 12GHz



### **Outline Drawing:**

All Dimensions in mm [inches]



### **Important Notice**

The information contained herein is believed to be reliable. RF-Lambda makes no warranties regarding the information contained herein. RF-Lambda assumes no responsibility or liability whatsoever for any of the information contained herein. RF-Lambda assumes no responsibility or liability whatsoever for any of the information contained herein. RF-Lambda assumes no responsibility or liability whatsoever for the use of the information contained herein. The information contained herein is provided "AS IS, WHERE IS" and with all faults, and the entire risk associated with such information is entirely with the user. All information contained herein is subject to change without notice. Customers should obtain and verify the latest relevant information before placing orders for RF-Lambda products. The information contained herein or any use of such information does not grant, explicitly or implicitly, to any party any patent rights, licenses, or any other intellectual property rights, whether with regard to such information itself or anything described by such information. RF-Lambda products are not warranted or authorized for use as critical components in medical, life-saving, or life sustaining applications, or

other applications where a failure would reasonably be expected to cause severe personal injury or death.

# RFSP4TA0812G